

Spray Booth Maintenance Solutions

Perfect results demand perfect circumstances.

A perfectly spotless paint-job needs a well maintained spray booth. Over the years Colad has developed five optimum protection combinations to help you keep your booth clean and the quality of your paint jobs as high as possible. Whether you want to keep your brand-new paint spray booth as clean as possible, restore your ageing spray booth to like-new condition, or prevent dust from swirling onto paint-jobs; the innovative Spray Booth Maintenance Solutions by Colad® will help you protect your investment, keep your booth clean and guarantee better paint-jobs.

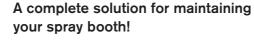
Colad designs unique opportunities for end users, focused on achieving the best results in both work and overall company procedures. We're talking better work conditions, efficiency, sustainability, professionalism and profit. Colad, inventing more.





A protective solution that is applied dry. Ideal to protect a well-maintained booth, protecting your walls from overspray.





6860 Film4Booth 6900 Foil Dispenser 6950 Foil Applicator 2070 Magnetic Foil Cutter 9105 Plastic Spreader 6880 Tape







Film4Booth

6860 (Roll: 90 cm x 84 m including 6 rolls of tape) 6880 (3 rolls of tape)

A transparent, protective, self adhesive film that can be applied to mask your booth walls. Protects your walls from overspray and is easily removed by simply peeling off the layers one by one when contaminated.

Features & Benefits

- Keeps your walls clean
- 4 layers for a longer protection time
- Can be applied over lights and windows
- Easy to remove by peeling off each layer
- Treated with paint adhesion

Easy to apply

Colad Film4booth is suitable to use in Atex zoned areas, please refer to the technical datasheet for exact specifications.





CONSUMPTION

1 roll = 75.6 m² 4 la

AMOUNT OF LAYERS

4 layers in 1 (All layers are numbered)



APPLICATION METHOD

By hand with applicator and dispenser



APPLICATION

Spray Booth Walls


Color	Tacky	Instructions for application	Removal	Sidenotes	Maximum usage
Transparent	No	Make sure the surface is clean and grease-free. Can be applied in the same way as wallpaper. Cover the overlapping parts with the included booth tape.	Remove by peeling the film from the wall layer by layer. Re-tape the overlapping parts with the booth tape to prevent contamination.	Can be used in accordance with ATEX normative EN 2014/34/EU. Suitble for explosion groups.	1000 booth cycles or 1 year.

Combine with T:

Dust Control 8200 (5 L can)

More information: page 7.





cycles or 1 year).

Film Booth

Self-Adhesive: easy to apply and remove on booth walls, lights and windows to keep your booth in like-new condition. Does not leave adhesive residue.

Four easily removable layers each one last months, providing one-year of protection in total.



Each transparent anti-static polypropylene layer is treated with paint adhesion to trap overspray.



Protect your investment and reduce maintenance costs.





A protective solution that is applied wet, but dries as a peelable layer. Being white in color it is ideal to protect booths which have become discolored. Improves visibility and gives your booth a brand new look and feel!





Blizzard White Peelable Booth Coating

8145 (10 L can)

A white, protective coating that forms a strong layer on your booth walls. Protects your walls from overspray, gives them a bright appearance and easy to remove by simply peeling off the layer.

Features & Benefits

- Keeps your walls clean
- White for optimum reflection
- Easy to remove by peeling off the layer
- Ready to apply





CONSUMPTION

40 - 60% RV 1 layer = 6.66 m²/L all other = 16 m²/L



NUMBER OF COATS

Recommended coat thickness: 150 micron. Apply twice until a minimum of 150 micron coat is achieved. Advised amount of coats: First coat in advised micron. Multiple coats can be applied on top of each other (till a maximum of 6 coats) to regain whiteness. All extra coats can be applied in approx. 65 micron. Drying at room temperature.



APPLICATION METHOD

Apply with spray gun, airless system, brush or paint roller.



APPLICATION

Spray Booth Walls

Color	Tacky	Instructions for application	Nozzle size	Removal	Maximum usage
White	No	Make sure the walls of the spray booth are clean and grease-free. Mask all transparent parts such as lights and windows. Stir well and apply as mentioned.	Airless: nozzle 417, 100-150 bar spray pressure. Spray gun: nozzle 2.5, 3 bar spray pressure.	Carefully peel of the individual layer. Any residue can be removed with warm water or high pressure sprayer.	500 booth cycles or 6 months.



Combine with J: Dust Control 8200 (5 L can), more information: page 7.

Option A: Hybrid

Combine Blizzard White Peelable Booth Coating with a transparent coating.

Cover a standard spray booth* with:

- 1 x 8145 Blizzard White Peelable Booth Coating
- 1 x 8146 Ice Transparent Peelable Booth Coating





Ice Transparent **Peelable Booth Coating**

8146 (5 L can)

A transparent, protective coating that forms a strong layer. Protects your lights and windows from overspray and can easily be removed by peeling off the layer.

Features & Benefits

- Keeps your lights and windows clean
- Easy to remove by peeling off the layer
- Ready to apply

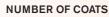




HUMIDITY







Recommended coat thickness: Apply twice until a minimum 150 micron coat thickness is achieved. The applied material will have a milky color. This will turn transparent once dry. Don't apply multiple coats on top of each other. This will reduce opacity and light efficiency. Allow to dry at room temperature.



Apply with spray gun, airless system, brush or paint roller.

APPLICATION METHOD



APPLICATION

Windows and Lights

Color	Tacky	Instructions for application	Nozzle size	Removal	Maximum usage
Transparent	No	Make sure the windows and lights of the spray booth are clean and grease-free. Stir well and apply as mentioned.	Airless: nozzle 417, 100-150 bar spray pressure. Spray gun: nozzle 2.5, 3 bar spray pressure.	Peel of the layer gently. Overspray can be removed with warm water or high pressure sprayer.	250 booth cycles or 3 months.

Option B: Hybrid / Dry

Combine Blizzard White Peelable Booth Coating with a transparent wrap.

Cover a standard spray booth* with:

- 1 x 8145 Blizzard White Peelable Booth Coating
- 1 x 6861 Light and Window Wrap





Light and Window Wrap

6861 (Roll: 46 cm x 42 m)

A transparent, protective 4 layer film to protect your booth lights and windows. Easy to remove by simply peeling off the layers one by one.

Features & Benefits

- Keeps your lights and windows clean
- Easy to remove by peeling off the layers one by one
- Easy to apply





 $1 \text{ roll} = 19 \text{ m}^2$



OF LAYERS 4 layers in 1

numbered)





By hand (All layers are

Windows and Lights

Color	Tacky	Instructions for application	Removal
Transparent	No	Make sure the windows and lights are clean and grease-	Remove by peeling the film from the wall layer by layer.
		free. Can be applied in the same way as wallpaper.	Lights and/or Windows

^{*} Standard spray booth has a size of 75 m²





Clear, protective solutions that can be applied wet. Ideal to protect a well-maintained booth protecting your walls from overspray and avoiding dust contamination.

Option B: Non-Tacky

The Colad Non-Tacky solution keeps your booth walls clean by forming a transparent, protective layer, preventing overspray from adhering to your walls.

Booth Coating

8144 (5 L can)

A transparent, protective coating that forms a strong and transparent dry (non-tacky) film. Protects your walls from overspray.

Features & Benefits

- Keeps your walls clean
- Non-tacky
- Ready to apply



Apply with a spray gun.



HUMIDITY

40 - 60% RV




15 m²/L

CONSUMPTION







Recommended coat thickness: 65 micron. Recommended number of coats: 1. Multiple coats can be applied on top of each other up to a maximum of 5 coats. Allow to dry at room





APPLICATION METHOD APPLICATION

Spray Booth Walls

Col	or	Tacky	Preparation	Nozzle size	Removal	Maximum usage
Tran	nsparent	No	Make sure the walls of the spray booth are clean and grease-free. Shake well and	Spray gun: nozzle 1.3- 2.8, 1.5-2 bar spray	Remove with hot water or high pressure sprayer.	85 booth cycles or 1 month.
			apply as mentioned.	pressure.		

Option A: Tacky

Protect your wellmaintained booth

from overspray!

The Colad Tacky solution keeps your booth walls clean by forming a transparent, protective layer to protect your walls from overspray. The layer stays tacky and captures all the dust particles swirling around the booth.

Antidust

8142 (5 L) 8141 (10 L) 8140 (20 L)

A transparent, protective coating with tacky properties, that forms a tacky layer on your booth walls. Protects your walls from overspray and captures swirling dust particles due to the tacky formula.

Features & Benefits

- Keeps your walls clean
- Tacky formula adheres overspray, dust and dirt
- Ready to apply
- Silicone free



< 45% RV









NUMBER OF COATS

Recommended coat thickness: 100-125 micron. Recommended number of coats: 1 or 2 depending on application thickness.



APPLICATION METHOD

Apply with a spray gun, brush or paint roller.



APPLICATION

Spray Booth Walls

Color Tacky Prep	eparation	Nozzle size	Removal	Sidenotes	Maximum usage
spray greas	,	Spray gun: nozzle 1.8-2.0, 2-3 bar spray pressure.	hot water or	Regular temperature increases cause Antidust to dry out quicker (> 60-65 °C).	85 booth cycles or 1 month.

Combine with:

Dust Control

8200 (5 L can)

A static clear solution for spray booths floors and preparation areas. Specially designed to keep dust and dirt down on the floor to prevent dust from swirling during the paint job.

Features & Benefits

- Keeps your floor clean
- Static formula adheres dust and dirt
- Ready to apply





40 - 60% RV

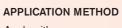




CONSUMPTION NUMBER OF COATS

Recommended coat thickness: 65 micron. Recommended number of coats: 1. Apply every other day for the best results. Allow to dry at room temperature.





Apply with a pressure

APPLICATION
Spray Booth Floor

Color	Tacky	Preparation	Removal	Sidenotes	Maximum usage
Transparent	Yes	Make sure the floor of the spray booth is clean and grease-free. Shake well and apply as mentioned.	Remove by mopping with water or water with an alkaline cleaner.	Statically charged.	Apply one layer every other day. Clean the floor completely every month.





WWW.SPRAYBOOTHMAINTENANCE.COM

For SMART opportunities...



PRODUCT OVERVIEW

	Article	Protection time*	Suitable for	Color	Tacky
♦ DRY		Protect y	our well-maintained booth	from overspray!	
Film4Booth	6860 - 90 cm x 84 m	1000 booth cycles or 1 year*	Walls, windows and lights	Transparent	No
Dust Control	8200 - 5 L	48 hours per application*	Floor	Transparent	Yes
← HYBRID ———————————————————————————————————		Give your	discolored booth a brand n	ew look and feel!	<u>'</u>
Option A: Hybrid					
Blizzard White Peelable Booth Coating	8145 - 10 L	500 booth cycles or 6 months*	Walls	White	No
Ice Transparant Peelable Booth Coating	8146 - 5 L	250 booth cycles or 3 months*	Windows and lights	Transparent	No
Dust Control	8200 - 5 L	48 hours per application*	Floor	Transparent	Yes
Option B: Hybrid / Dry		1	<u>'</u>	'	
Blizzard White Peelable Booth Coating	8145 - 10 L	500 booth cycles or 6 months*	Walls	White	No
Light and Window Wrap	6860 - 46 cm x 42 m	250 booth cycles or 3 months*	Windows and lights	Transparent	No
Dust Control	8200 - 5 L	48 hours per application*	Floor	Transparent	Yes
♦ WET		Protect y	our well-maintained booth	from overspray!	
Option A: Tacky					
Anti Dust	8142 - 5 L 8141 - 10 L 8140 - 20 L	85 booth cycles or 1 month*	Walls, windows and lights	Transparent	Yes
Dust Control	8200 - 5 L	48 hours per application*	Floor	Transparent	Yes
Option B: Non-Tacky	·		·	·	
Booth Coating	8144 - 5 L	85 booth cycles or 1 month*	Walls, windows and lights	Transparant	No
Dust Control	8200 - 5L	48 hours per application*	Floor	Transparent	Yes

^{*} This is an indication, may vary depending on the circumstances.





For more information visit